

ROBBY GORDON – TODD ROMANO

DANIEL GRANGER - KYLE SWOBODA



Design Presentation: 10

FOR PUBLIC RELAEASE: 05/27/2020





DRIVETRAIN

4 SEAT DISCOUNT HAS CHANGED



TODAY \$37,000



Discount Pricing on El Jefe LE and RG edition has changed. You can still place an order for Pre-Order pricing. Order at www.SpeedUTV.com

MSRP \$39,999

\$4,500.00

Add to cart

\$3,000.00

Add to cart




SUSPENSION

BODY

2 SEAT DISCOUNT ENDS JULY 15th









\$1,500.00

\$4,000.00

\$1,500.00

\$4,000.00

MSRP \$36,000

Add to cart

Add to cart

Add to cart

BODY

Add to cart

Discount Pricing on Bandit & Diablo LE and RG edition ends
JULY 15th. Get your orders in before midnight eastern time if
you want to take advantage of Early Pre-Order pricing.
Order at www.SpeedUTV.com





Most Capable
Base model on
the market

- Four seat El Jefe available
- 2 Seat models coming July 15

now

Don't Get Even. Get Ahead.

Base Model PRE- ORDER \$1500

Head to head, side by side, the highest performance base model UTV/SXS/UTT in the Powersports market

Limited Edition pre-orders feature: Simulated Beadlocks factory wheels, factory seats, factory graphics



Add to cart







GENERAL SUSPENSION STEERING CHASSIS BODY INTERIOR DRIVETRAIN

SPEED/UTV Robby Gordon's Opinion of SPEED UTV **Full Length** Spine **Triangulated Spine Structure** Sheet metal shock towers **Integrated** Shock mounts **Supported Bends** 6 **GENERAL SUSPENSION CHASSIS STEERING BODY** INTERIOR **DRIVETRAIN**

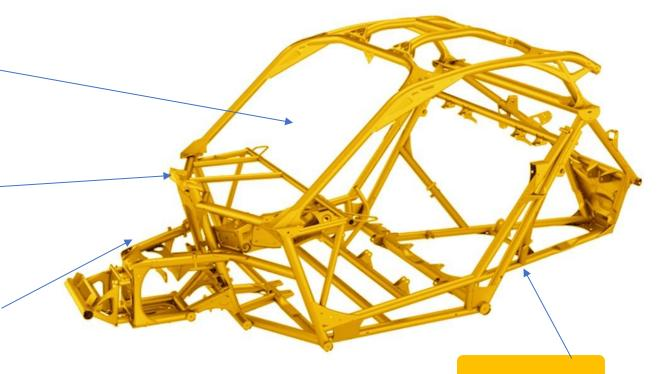
Robby Gordon's Oppinion of CAN AM



No Diagonal Bracing in Rollcage (acessory rack)

Single Shear shock mounts

Front of chassis unsuported (S3 or **Geiser to buy** structural upgrade)







Can Am Chassis Failures











INTERIOR



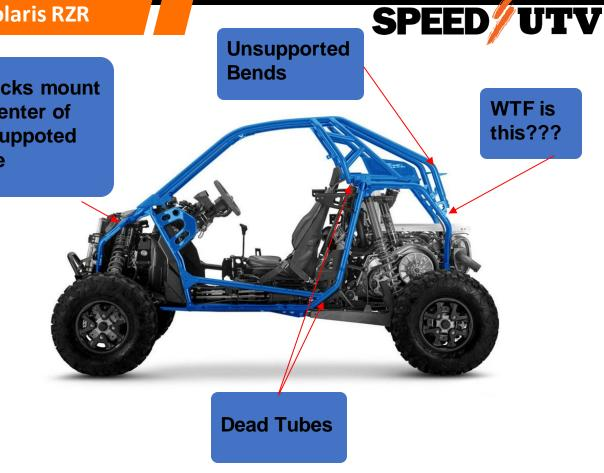




Robby Gordon's Oppinion of Polaris RZR

Shocks mount in center of unsuppoted tube

More on Polaris next week....



INTERIOR



DRIVETRAIN

SPEED/UTV **Robby Gordon's Oppinion of SPEED UTV Full Length** Spine **Triangulated Spine Structure** Sheet metal shock towers **Integrated** Shock mounts **Supported Bends**

CHASSIS

BODY

INTERIOR


DRIVETRAIN

GENERAL

SUSPENSION

STEERING





The Bulkhead is a sturctural member that integrates the front differential, steering rack and suspension arms into the chassis



Questions: Brock Greer





The wheels utilize a shouldered face that distributes the load from the barrel up into the hub meaning the fasteners are not loaded in shear.

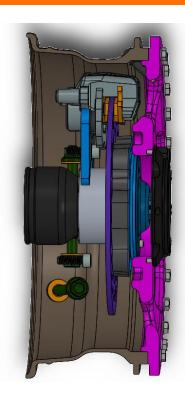
INTERIOR



DRIVETRAIN

2 PIECE BEADLOCK WHEEL















The Beadlock ring is also the face of the wheel



BODY

Questions: Brock Randolph





I notice some of the drawings have the half doors like Polaris and canam but all the pictures I have seen seem to have solid doors does anybody know which it will have

We will be shipping cars with full doors on all models. Anything less would not be up to our safety standards.

INTERIOR



Questions: Alex Ramirez





The radiator will be rear mounted in the open cab cars and front mounted on enclosed cabs.

INTERIOR



Questions: Jason Cramer





Our suspension is a direct evolution of what survived the DAKAR Rally and 1000s of miles in BAJA on our race cars. We are very confident in its strength, durability and performance.

INTERIOR





QUESTIONS?? 704-949-1255

Live call for

15 Minutes



SPEED UTV





WWW.SpeedUTV.COM



BODY

